DESJARDINS CANADIAN EQUITY FOCUSED FUND



Inception Date A-Class: December 16, 2002 T-Class: January 17, 2007

Asset Class Canadian Equity Value per Unit in \$ A-Class: 23.87 T-Class: 4.15

Total Assets in \$ 573,684,069

Total Number of Holdings 49 Minimum Investment in \$ 1,000 25 Minimum Subsequent Investment in \$

Management Style Value Capitalization Large 2.091 Management Expense

Ratio in %

Distribution Frequency

Eligibility A-Class: NON-REG and REG T-Class: NON-REG

> A-Class: annually T-Class: monthly

A-Class: \$2.2826T-Class: Distribution per unit

Risk Level

0.4233		
Low	Medium	High
		_

CODES	Purchase option (prefix=DJT)					
Class	NL	ISC	DSC	LL		
Caisse Netv	vork					
А	00083					
Т	00583					
Advisor						
1	00683					
С		03083	03283	03483		
R		04083	04283	04483		
Fee Based						
F	03883					
S	04883					
Discount Brokerage						
D	07083					

PORTFOLIO MANAGER(S)

Desjardins Global Asset Management (DGAM)

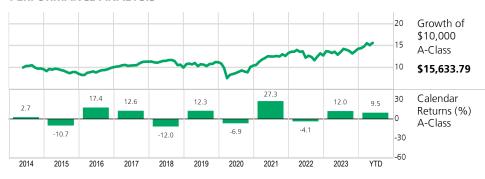
FUND MANAGER

Desjardins Investments Inc. www.desjardinsfunds.com

FUND DESCRIPTION

The Desjardins Canadian Equity Focused Fund seeks to provide its unitholders a reasonable income and long term growth of capital. To do this, the Fund's assets are invested primarily in shares of Canadian companies that are attractively priced relative to their long-term earnings and cash-flow potential.

PERFORMANCE ANALYSIS



	1 Mth	3 Mth	6 Mth	1 Yr	3 Yr	5 Yr	10 Yr	Since Ir	nception
A-Class	3.5	5.8	14.0	21.0	7.5	8.7	4.6	6	.4
T-Class	2.7	4.9	13.0	20.0	7.2	8.5	4.5	3	.8
2015	2016	2017	2018	2019	2020	2021	2022	2023	YTD
0.49	0.41	0.44	0.46	0.37	0.38	0.32	0.46	0.33	0.54

Distribution Rate (\$)

T-Class

Annual

Compound Returns (%)

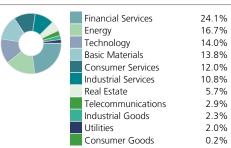
Benchmark Index (target)

100% S&P/TSX Composite Index (Total return)

ASSET ALLOCATION




SECTOR ALLOCATION



TOP HOLDINGS

Royal Bank of Canada	8.84%
Canadian Natural Resources Ltd	5.52%
Constellation Software Inc	5.51%
Brookfield Corp CI A	4.92%
Suncor Energy Inc	4.44%
Canadian Pacific Kansas City Ltd	4.38%
Pembina Pipeline Corp	3.87%
Agnico Eagle Mines Ltd	3.83%
Fairfax Financial Holdings Ltd	3.78%
Canadian Imperial Bank of Commerce	3.37%
Total	48.46%



MAY 31, 2024

DESJARDINS CANADIAN EQUITY FOCUSED FUND



Note(s): 'Source: Annual/Interim Management Report.

*Portfolio manager mandated by Desjardins Global Asset
Management.

The Desjardins Funds are not guaranteed, their value fluctuates frequently, and their past performance is not indicative of their future returns. The indicated rates of return are the historical annual compounded total returns of the date of the present document including changes in securities value and reinvestment of all distributions and do not consider sales, redemption, distribution or other optional charges, or income taxes payable by any securityholder that would have reduced returns. Commissions, trailing commissions, management fees and expenses all may be associated with mutual fund investments. Please read the prospectus before investing. The Desjardins Funds are offered by registered dealers.